ABC Data Collection



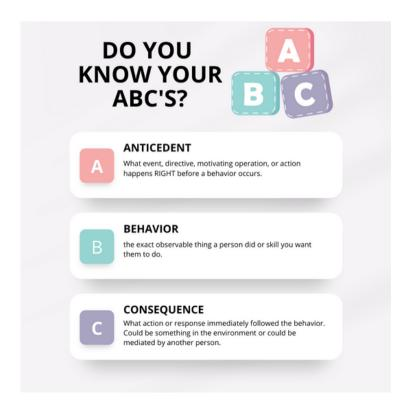
DEFINITION

ABC data collection is an assessment tool used to gather information that should evolve into a behavior implementation plan.

TYPES/PURPOSE

ABC is critical to your FBA! Analyzing the contingency between antecedent, behavior and consequences will provide your team with great information for how to manipulate the environment and common trends with antecedents and how we respond to behavior (consequences).

WHAT DOES ABC STAND FOR?




DIFFERENT TYPES OF ABC FORMS

There are many ways to utilize ABC tracking including anecdotal, checklists, google forms.

Anecdotal:

Name:	Date:		
Antecedent	Behavior	Consequence	

Checklists:

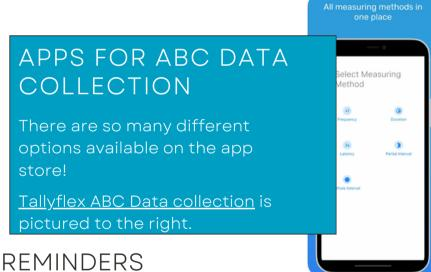


Google Forms:

ABC Data-IA		
laurengaskill@moprojectaccer Switch account	ss.org (not shared) 🛆	
Date Date mm/dd/yyyy	Transition from break to work Demand Demied Access	Consequence Attention
Setting	Other:	Removed Access Physical Guidance
Resourse Sped	Behavior Throwing	Placed Demand Removed Demand Given Access to item
O Speech O Gen Ed	Screaming Elopment Spitting	Other:

Example of ABC data filled out Anecdotally:

А	В	С	Att	Esc	Acc	Sen/Au
Directive to come to the table for math	screams "no" and leaves the classroom	Staff follow, talk to her and convince her to go sit in the office for a while to calm down until it's time for PE.	х	x		
Asked to walk laps with the rest of the class.	says "okay" but when the teacher isn't looking she sits back down in the back of the gym	Para and PE teacher go up to her and talk to her about what's going on	х			
Student asked to go to the bathroom	staff asked her to wait a little bit	Student went back to desk and put her head down and began to cry. Para and teacher went up to her to try to comfort her and let her go to the bathroom	x		x	
Student was given directive to keep working	threw paper on the floor and said she was dumb	Teacher approached and told her how smart she was. She was offered a break to calm down.	х	х		
Student was handed an assignment	grunted loudly and said "more freaking work!?!"	Para approached and rubbed her back and told her she could do it. She then asked if she wanted 3 more minutes of break first.	х	x		
			100%	60%	20%	0%







KEMIINDEKS

- PURPOSE: We are looking for trends in the environment to find a possible function to decide which interventions would be best for our students!
- Take data on what you actually see, not what you wish you would have done!
- DEFINE THE BEHAVIOR BEFORE you begin!
- Observe when the behavior is most likely to occur!

ADDITIONAL RESOURCES

FBA Fact Sheet

Operational Definitions Fact Sheet

Simply SpecialEd - How to take ABC Data

<u>Autism Helper- Using google forms to collect ABC data</u>















© PROJECT ACCESS - SEPTEMBER 2022 *PROJECT ACCESS IS A COLLABORATION AMONG THE MISSOURI DEPARTMENT OF ELEMENTARY AND SECONDARY EDUCATION, MISSOURI STATE UNIVERSITY, AND MISSOURI'S DIBLIC SCHOOLS